

Caliber Series



traditional style proven value

The Caliber Series delivers bold fires and impressive heating power with multiple placement options. The Caliber comes standard with a deep firebox, black metal refractory and efficient performance. The Caliber nXt upgrades the experience with a textured fiber interior, greater heat output, a standard fan to evenly distribute the heat and the RC300 remote control. Create your unique look by pairing designer front and finish options, and define your space with traditional style, proven value and a beautiful roaring fire.




Caliber Features

- 36" or 42" viewing area
- Choose from three fronts with two finishing options for a unique look¹
- Standard black metal interior panels

Caliber nXt Features

- 36" or 42" viewing area
- Choose from three fronts with two finishing options for a unique look¹
- Upgraded fiber interior panels
- Standard RC300 remote
- Standard fan kit


OptionsInterior Panels



Black Metal Interior Panels (standard on Caliber)



Traditional Interior Panels



Herringbone Interior Panels (Caliber nXt only)

Fronts¹



Simon²




Craftsman



Contour

Front Finishes



Black



Bronze

Controls



IntelliFire Plus RC300

Thermostat mode, timer mode, room temperature readout, two additional auxiliary functions, wall docking station, pilot activation, automatic battery backup, 5-step flame height, child lock, fan speed, on/off



IntelliFire Plus RC200

Pilot activation, battery strength indicator, automatic battery backup, 5-step flame height, child lock, fan speed, on/off



IntelliFire Plus RC100

Battery strength indicator, automatic battery backup, on/off

Additional Options Not Pictured

- Fan Kit
- Heat-Zone[™] Kit
- Gas Conversion Kits
- Mantels and Surrounds

Venting

• Direct Vent: DVP pipe and SLP pipe

IntelliFireTM Plus Ignition System The IntelliFire Plus ignition system (IPI Plus) is an advanced intermittent pilot ignition system with memory settings and a programmable wireless control. IPI Plus constantly monitors ignition, ensures safe functioning and conserves up to \$10/month in energy costs. To learn more, visit heatilator.com.

Direct Vent Technology Direct Vent fireplaces remove 100% of combustion exhaust and odors outside of the home. These sealed fireplaces provide optimal heat, conserve energy and ensure clean, safe indoor air quality. To learn more, visit heatilator.com.

Cover: Caliber nXt shown with Contour front in bronze, standard traditional interior panels and custom shelf mantel **Left:** Caliber shown with Simon front in black, black metal interior panels, Steel Gray granite surround and Roxborough mantel



2: Simon available in black only

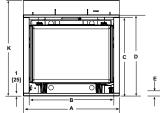


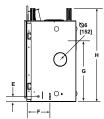
Technical Specifications

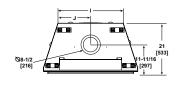
MODEL	FRONT WIDTH		BACK WIDTH		HEIGHT		DEPTH		VIEWING AREA	BTU/HR INPUT	
MODEL	UNIT	FRAMING	UNIT	FRAMING	UNIT	FRAMING	UNIT	FRAMING	VIEWING AREA	DIU/AK INPUI	
CD4236IR-D,	41"	42"	28-1/2"	42"	39-7/8"	40-1/8"	21"	22"	35" x 24-1/8"	16,000 - 30,000	
CNXT4236-D	(1041mm)	(1067mm)	(724mm)	(1067mm)	(1013mm)	(1019mm)	(533mm)	(559mm)	(889mm x 613mm)	23,000 - 40,000	
CD4842IR-D,	48"	49"	35-1/2"	49"	41-7/8"	42-1/8"	21"	22"	42" x 26-1/8"	18,000 - 35,000	
CNXT4842-D	(1219mm)	(1245mm)	(901mm)	(1245mm)	(1064mm)	(1019mm)	(533mm)	(559mm)	(1067mm x 664mm)	25,000 - 45,000	







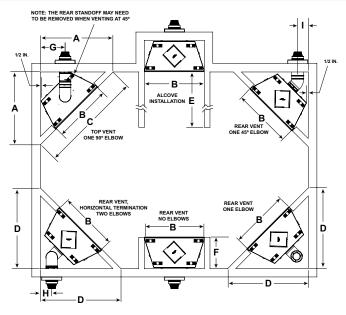




MODEL	Α	В	С	D	Е	F	G	Н	1	J	K
CD4236IR-D,	41"	36-1/8"	33-1/2"	34-5/8"	2-1/4"	9-11/16"	26-7/8"	39-7/8"	28-1/2"	14-1/4"	40-7/8"
CNXT4236-D	(1041mm)	(918mm)	(851mm)	(879mm)	(57mm)	(246mm)	(683mm)	(1013mm)	(724mm)	(362mm)	(1038mm)
CD4842IR-D,	48"	43-1/8"	35-1/2"	36-5/8'	2-3/8"	9-15/16"	28-7/8"	41-7/8"	35-1/2"	17-3/4"	42-7/8"
CNXT4842-D	(1219mm)	(1096mm)	(902mm)	(930mm)	(60mm)	(252mm)	(734mm)	(1064mm)	(901mm)	(451mm)	(1089mm)

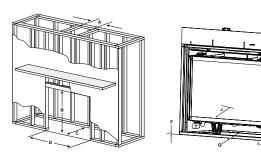
Clearances

MODEL	Α	В	С	D	Е	F	G	Н	I
CD4236IR-D,	51"	42"	72"	56-5/8"	See Inst.	22"	17-3/4"	8"	6-3/4"
CNXT4236-D	(1295mm)	(1067mm)	(1829mm)	(1438mm)	Manual	(559mm)	(451mm)	(203mm)	(171mm)
CD4842IR-D,	55-7/8"	49"	79"	61-1/2"	See Inst.	22"	19-3/4"	10"	10-1/8"
CNXT4842-D	(1419mm)	(1245mm)	(2007mm)	(1562mm)	Manual	(559mm)	(502mm)	(1064mm)	(257mm)



Framing

MODEL	A ROUGH OPENING (WIDTH)	B ROUGH OPENING (HEIGHT)	C** ROUGH OPENING (DEPTH)	D ROUGH OPENING (WIDTH)	E CLEARANCE TO CEILING
CD4236IR-D,	10"	40-1/8"	22"	42"	25"
CNXT4236-D	(254mm)	(1019mm)	(559mm)	(1067mm)	(635mm)
CD4842IR-D,	10"	42-1/8"	22"	49"	25"
CNXT4842-D	(254mm)	(1019mm)	(559mm)	(1245mm)	(635mm)



MODEL	F COMBUSTIBLE TO FLOOR	G COMBUSTIBLE FLOORING	H BEHIND APPLIANCE	 SIDES OF APPLIANCE	J FRONT OF APPLIANCE	
CD4236IR-D,	0"	0"	1/2"	1/2"	36"	
CNXT4236-D	(0mm)	(0mm)	(13mm)	(13mm)	(914mm)	
CD4842IR-D,	0"	0"	1/2"	1/2"	36"	
CNXT4842-D	(0mm)	(0mm)	(13mm)	(13mm)	(914mm)	

The rough framing dimensions shown represent the distance from stud to stud only and do not take into consideration the addition of drywall. Please refer to installation instructions for complete specifications and drawings when installing this product. Go to heatilator.com to download.

EnerGuide (CSA P.4.1-15) Ratings

Used in Canada and some U.S. states to measure annual fireplace efficiency.

CD4236IR/ILR-D	CD4842IR/ILR-D	CNXT4236IT/H-D	CNXT4842IT/H-D
64% (NG) / 67% (LP)	67% (NG) / 70% (LP)	68% (NG) / 67% (LP)	68% (NG) / 71% (LP)

Available from



800-927-6841 | heatilator.com

facebook.com/Heatilator

twitter.com/Heatilator

woutube.com/HeatilatorFireplaces

Limited Lifetime Warranty²The strongest in the industry, Heatilator provides a limited lifetime

warranty on gas-burning products of the most important aspects: firebox and heat exchanger.

The information provided in this literature is for planning purposes only and subject to change. Please consult the installation manual for actual installation. Actual product appearance may differ from product images.

² For full warranty details go to heatilator.com.

HTL-1096U-0917



