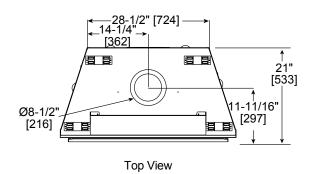
Specifications Caliber CNXT4236

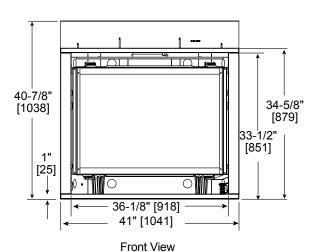


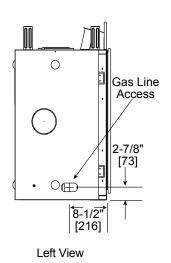
Please consult the manufacturer's installation manual for all details and requirements before making a final design layout decision.

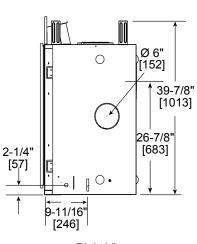
# Caliber CNXT4236 Direct Vent Gas Fireplace

MODEL	FRONT WIDTH		BACK WIDTH		HEIGHT		DEPTH		VIEWING AREA
ONIVE 4000	Actual	Framing	Actual	Framing	Actual	Framing	Actual	Framing	35 x 24-1/8
CNXT4236	41	42	28-1/2	42	39-7/8	40-1/8	21	22	







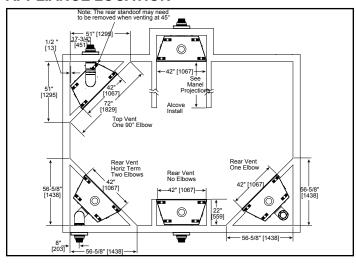


Specifications Caliber CNXT4236

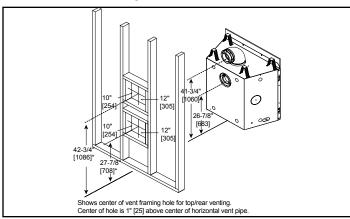
## MINIMUM FIREPLACE CLEARANCES

AREA	TO COMBUSTIBLES (in inches)		
CLEARANCE TO CEILING	25		
COMBUSTIBLE/NON-COMBUSTIBLE FLOOR	0		
SIDES OF APPLIANCE	0		
FRONT OF APPLIANCE	36		

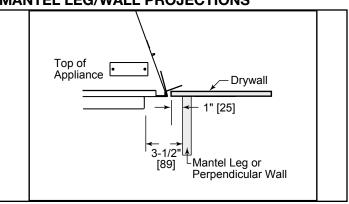
## APPLIANCE LOCATION



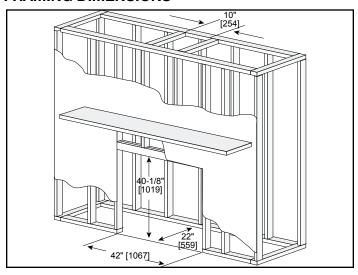
### **WALL PENETRATION**



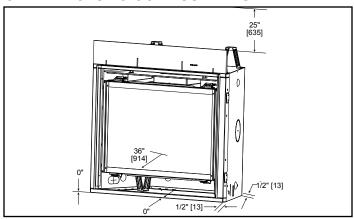
## MANTEL LEG/WALL PROJECTIONS



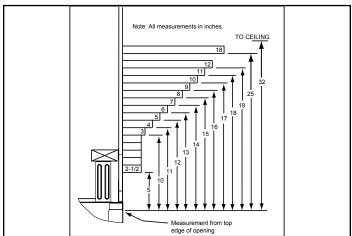
## FRAMING DIMENSIONS



# **CLEARANCES TO COMBUSTIBLES**



# **MANTEL PROJECTIONS**



PRODUCT LISTING CODES				
US	ANSI Z21.88-2009			
CAN	CSA 2.33-2009			
C UL US LISTED	UL307B			

Product information provided is not complete and is subject to change without notice. Product installation must adhere strictly to instructions accompanying product to avoid risk of fire and potential injury.

Additional information can be found online at www.heatilator.com



